住所:京都市下京区島丸通四条下ル水銀屋町637番地 第5長谷ビル2階 Email:info@symphotony.com TEL:070 - 6582 - 2430

Email: info@symphotony.com TEL: 070 - 6582 - 2430
Web: http://www.symphotony.com/ FAX: 075 - 320 - 1604

QDLASER

QC2x1x6x Series

Picosecond pulsed seeder laser board

Preliminary

C00124-02 January 2015



1. DESCRIPTION

QC2x1x6x series is a picosecond pulsed seed laser board integrated with 14-pin butterfly DFB laser module of QLD1x6x and QLA1x6x series. 50-psec optical pulse with stable single longitudinal mode can be obtained. Flexible and easy operation can be achieved with both external and internal trigger from single shot to 250MHz high repetition rate. All operation parameters including pulse peak current and laser diode temperature can be controlled by PC software via USB interface. Only single +5V power supply is required for the board operation.

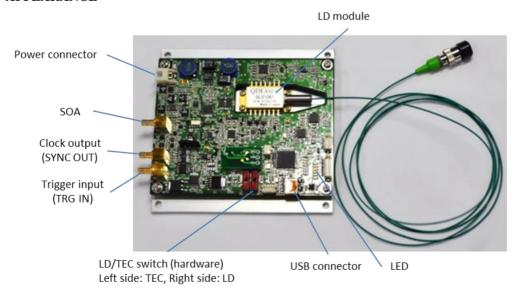
2. FEATURES

- 1030-1180nm DFB-LD/DFB-SOA LD integrated
- 50psec gain-switched pulse generation
- >30mW peak power
- Internal / External clock operation
- Single shot to 250MHz repetition rate
- Flexible parameter control via USB
- · Plug and Play

3. APPLICATIONS

- Pulsed seeder for fiber lasers
- · Time resolved measurement

4. APPEARANCE





住所:京都市下京区鳥丸通四条下ル水銀屋町637番地 第5長谷ビル2階

Email: info@symphotony.com TEL: 070 - 6582 - 2430
Web: http://www.symphotony.com/ FAX: 075 - 320 - 1604



QC2x1x6x Series C00124-02

5. OPTICAL AND ELECTRICAL CHARACTERISTICS

Optical specifications (depends on the integrated laser diode module)

				- /	
PARAMETER	MIN	TYP	MAX	UNIT	REMARK
Optical pulse width	-	50	-	psec	Adjustable to 9nsec
Peak output power	30	50	-	mW	-
Jitter _{RMS}	-	10	-	psec	-
Pulse to pulse stability	-	TBD	-	%	-
Peak wavelength	-	$\lambda_{ m p}$	-	nm	Depends on integrated LD
Wavelength tuning range	-	2	-	nm	-
Pulsed side-mode supression ratio	-	30	-	dB	-
Pulsed spectral line width	-	0.1	-	nm	Under 50psec pulse width

Electrical specifications

MIN	TYP	MAX	UNIT	REMARK
300	-	9000	psec	-
0.012	-	250	MHz	With internal clock mode
0	-	200	mA	Not exceed 200mA for I _p +I _b
0	-	200	mA	Not exceed 200mA for I _p +I _b
0	-	300	mA	For SOA integrated version
15	25	40	°C	-
10	-	40	°C	-
-	-	1.3	A	-
-	+ 5	-	V	-
-	1	3	A	-
	300 0.012 0 0 0 15	300 - 0.012 - 0 - 0 - 0 - 15 25 10 -	300 - 9000 0.012 - 250 0 - 200 0 - 200 0 - 300 15 25 40 10 - 40 - - 1.3 - + 5 -	300 - 9000 psec 0.012 - 250 MHz 0 - 200 mA 0 - 200 mA 0 - 300 mA 15 25 40 °C 10 - 40 °C - - 1.3 A - +5 - V

^(*1) Single shot to 250MHz tuning is possible with external clock mode

Clock interface

PARAMETER	MIN	TYP	MAX	UNIT	REMARK
External clock frequency	-	-	250	MHz	Single shot available
External clock voltage range	0~+1	-	-5~+5	V	1
External clock rise time	-	-	10	nsec	-
External clock duty ratio	-	50	-	%	-
Clock monitor output voltage	-	0~1	-	V	50Ω (0~2V@Open)
Propagetion delay	-	15	-	nsec	Including optical fiber of 1m

Dimensions

PARAMETER	Value	UNIT
Printed circuit board size	100 x 80	mm
Total unit size	100 x 96 x 18 (Maximum parts hight)	mm
Weight	0.15	kg

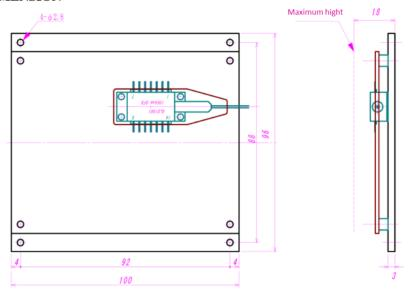
住所:京都市下京区鳥丸通四条下ル水銀屋町637番地 第5長谷ビル2階 Email: info@symphotony.com TEL: 070 - 6582 - 2430

Email: info@symphotony.com TEL: 070 - 6582 - 2430
Web: http://www.symphotony.com/ FAX: 075 - 320 - 1604

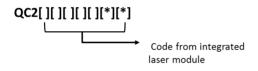


QC2x1x6x Series C00124-02

6. EXTERNAL DIMENSION



7. PRODUCT PART NUMBER



(Example)

Part number	Integrated module	Description
QC2D1061-6430	QLD1061	1064nm DFB
QC2D1161-2030	QLD1161-2030	1120nm DFB
QC2D1061-643011	QLD1061-6430-11	250um fiber diameter
QC2A1061-64A0	QLA1061-64A0	1064nm DFB/SOA

8. NOTICE

• Safety Information

This product is classified as Class 3B laser product, and complies with 21 CFR Part 1040.10.

Please do not take a look at laser lighting in operations since laser devices may cause troubles to human eyes. Please do not eat, burn, break and make chemical process of the products since they contain GaAs material.

• Handling products

Semiconductor lasers are easily damaged by external stress such as excess temperature and ESD.

Please pay attention to handling products, and use within range of maximum ratings.

QD Laser takes no responsibility for any failure or unusual operation resulting from improper handling, or unusual physical or electrical stress.

RoHS

This product conforms to RoHS compliance related EU Directive 2011/65/EU.

QD Laser, Inc.

Contact: info@qdlaser.com http://www.qdlaser.com

Copyright 2014-2015 All Rights Reserved by QD Laser, Inc.

Keihin Bldg. 1F 1-1 Minamiwatarida-cho, Kawasaki-ku, Kawasaki, Kanagawa Zip 210-0855 Japan

All company or product names mentioned herein are trademarks or registered trademarks of their respective owners. Information provided in this data sheet is accurate at time of publication and is subject to change without advance notice.